
# Monessen Vent Free Gas Logs WARMTH. AMBIANCE. CONVENIENCE.





### THE BENEFITS OF CHOOSING MONESSEN

All of our vent free gas log sets offer:

#### THE REAL DEAL

All of our log sets are inspired by nature and hand-painted for incredible realism and life-like detail. This gives every log set a truly unique and authentic look.

#### **INSTALL ALMOST ANYWHERE**

Our log sets allow for installation in any existing firebox without the need for venting — making them a terrific choice for just about any room in your home. (All available for natural gas or propane.)

#### LASTING QUALITY

We stand behind each and every log set we sell, and back them with a Lifetime Warranty.

### TWO STYLES — REFRACTORY CEMENT OR CERAMIC FIBER

You'll see log sets offered in one of these two materials. Refractory Cement log sets allow for more fine detailing while Ceramic Fiber log sets reflect more heat.

#### MAXIMUM SAVINGS

With a remarkable 99% efficiency rating, Monessen vent free gas log sets maximize heating operation to provide optimum fuel savings.

Stony Creek Log Set (SC-R) with Enhancement Kit shown on cover

### LUXURY SERIES Our designer log set offers up Mojo Vent Free Log Set (MJ27) to 38,000 BTUs, instant dancing - EXCLUSIVE Natural Blaze Technology yellow flames, flickering embers Massive random stack fiber log set Includes: volcanic rock, rock wool and embers and standard grate and irons for an Ceramic fiber refects more heat incredibly realistic look. Its robust Hi/Lo thermostatic remote control design makes the Mojo the perfect - Grate and 13" forged andirons choice for taller fireplace openings or existing masonry fireplaces.

### **DELUXE SERIES**

NATURAL BLAZE BURNER

Our Stony Creek and Berkley Oak log sets feature exclusive technology from Monessen, as well as a more robust look, making them perfect for taller fireplaces.

### **EXCLUSIVE Natural Blaze Technology**

This innovative burn system provides taller, more lively flames, creating a realistic, moving fire. Achieving beautiful yellow flames instantly, Natural Blaze technology produces an authentic fire, every time.

### **EXCLUSIVE Signature Command™ Option**

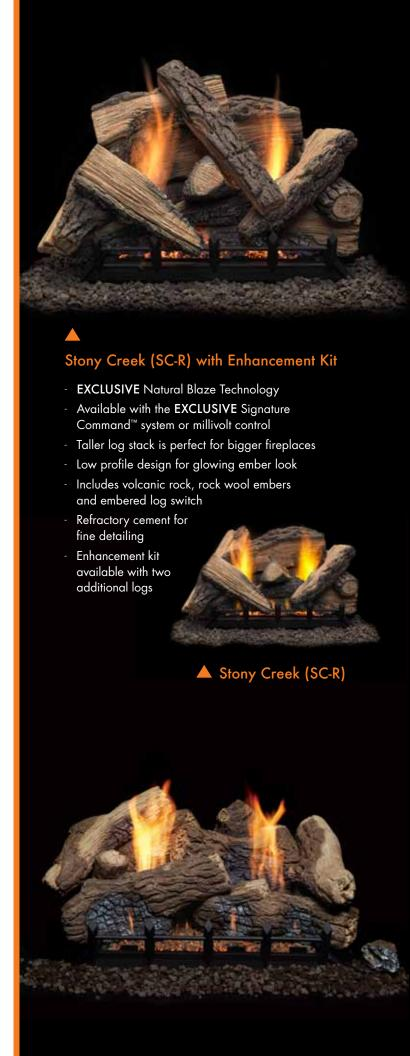
With electronic ignition, this system lights the pilot only when you turn it on, eliminating the need for a standing pilot and saving energy! It's battery operated, so you can be assured of fireplace

so you can be assured of fireplace operation even if the power goes out. And with 3-step flame height adjustment and optional touch screen remote, you'll have the ultimate in fireplace control at your fingertips.



### Berkley Oak Log Set (HBO-F) ▶

- EXCLUSIVE Natural Blaze Technology
- Available with EXCLUSIVE Signature Command™ system or millivolt control
- Low profile design for a true glowing ember look
- Includes volcanic rock and rock wool embers
- Refractory cement for fine detailing or ceramic fiber to reflect more heat



### TRADITIONAL SERIES

TRIPLE PLAY & DEB BURNERS

These log sets feature a low-profile burner for a piled ember look and a front burner to create the effect of glowing coals. They also provide radiant heat for more efficient warmth and cozy comfort.

#### Charred Timber Log Set (CTCL)

- Triple Play burner system with yellow flames, deep ember bed and glowing logs
- Includes volcanic rock, rock wool embers and ember bed log switch
- Ceramic fiber reflects more heat
- Available in millivolt control only

### Aged Hickory Log Set (DEB)

- Ember Blaze burner system with low-profile design for piled ember look
- Includes volcanic rock
- Ceramic fiber reflects more heat
- Available in millivolt and manual control





## SPECIALTY OPTION NATURAL BLAZE BURNER

For see-thru fireplaces, this log set is specifically designed with a unique look on both sides for a truly authentic stack, no matter how you look at it.

#### See-Thru Log Set (NBST27

- **EXCLUSIVE** Natural Blaze Technology
- Includes volcanic rock, rock wool embers and ember bed log switch
- Ceramic fiber reflects more heat



### **CLASSIC SERIES**

**FYF & PH BURNERS** 

These log sets feature burners with flames in the front and rear, adding warmth and ambience to any room.

### Mountain Oak Log Set (EYF-R)

- EYF burner
- Includes volcanic rock
- Refractory cement for fine detailing
- Detailed log design
- Available in millivolt and manual control



### Charred Hickory Log Set (EYF-F)

- EYF burner
- Includes volcanic rock
- Ceramic fiber reflects more heat
- Detailed log design
- Available in millivolt and manual control



### Mountain Cedar Log Set (PH-R)

- PH burner
- Refractory cement for fine detailing
- Available in millivolt and manual control



### **Specifications**

- 1											
		Fireplace	e Opening		BTU/Hr.		BTH/Hr.		BTH/Hr.		Approximate Heating Volume (cu. ft.)*
	Width	Depth	Back	Height	Manual Control		Millivolt Control		Signature Command		
MODEL	A	В	С	D	NG	LP	NG	LP	NG	LP	
CLASSI	С										
PH18-R	25"	13"	17.5"	17"	18,000-30,000	22,500-30,000	20,000-30,000	24,500-30,000	_	_	58,500
PH24-R	29"	13"	19.5"	17"	19,000-36,000	25,000-36,000	24,000-36,000	29,000-36,000	_	_	70,200
EYF24-F	29"	13"	19.5"	17"	19,000-36,000	25,000-36,000	24,000-36,000	29,000-36,000	_	_	70,200
EYF18-R	25"	13"	17.5"	17"	18,000-30,000	22,500-30,000	20,000-30,000	24,500-30,000	_	_	58,500
EYF24-R	29"	13"	19.5"	17"	19,000-36,000	25,000-36,000	24,000-36,000	29,000-36,000	_	_	70,200
TRADIT	IONAL										
DEB20	27"	13.25"	18"	17"	18,000-28,000	18,000-28,000	18,000-28,000	20,000-28,000	_	_	54,600
DEB24	28.5"	13.25"	22.25"	17"	20,000-34,000	20,000-34,000	25,000-34,000	30,000-34,000	_	_	66,300
DEB30	32.5"	13.25"	25.5"	17"	20,000-34,000	20,000-34,000	25,000-34,000	30,000-34,000	_	_	66,300
CTCL18	26"	13"	18"	17"	_	_	19,000-28,000	23,000-28,000	_	_	54,600
CTCL24	29"	13"	22.25"	17"	_	_	26,000-38,000	26,000-34,000	_	_	70,200
CTCL30	33"	13"	25.25"	17"	_	_	26,000-38,000	26,000-34,000	_	_	70,200
DELUXE											
B018-R	26"	13"	18"	17"	_	_	19,000-28,000	22,000-27,000	19,000-28,000	22,000-27,000	54,600
B024-R	29"	13"	22.25"	17"	_	_	25,000-37,000	28,000-37,000	25,000-37,000	28,000-37,000	72,100
B030-R	33"	13"	25.25"	17"	_	_	25,000-37,000	28,000-37,000	25,000-37,000	28,000-37,000	70,200
B018-F	26"	13"	18"	17"	_	_	19,000-28,000	22,000-27,000	19,000-28,000	22,000-27,000	54,600
B024-F	29"	13"	22.25"	17"	_	_	25,000-37,000	28,000-37,000	25,000-37,000	28,000-37,000	72,100
B030-F	33"	13"	25.25"	17"	_	_	25,000-37,000	28,000-37,000	25,000-37,000	28,000-37,000	70,200
SC18-R	28.5"	13"	20.25"	17"	_	_	19,000-28,000	22,000-27,000	19,000-28,000	22,000-27,000	54,600
SC24-R	31"	13"	25.25"	17"	_	_	25,000-37,000	28,000-37,000	25,000-37,000	28,000-37,000	72,100
SC30-R	35"	13"	25.25"	17"	_	_	25,000-37,000	28,000-37,000	25,000-37,000	28,000-37,000	70,200
LUXURY	,										
MJ27NR	30"	14"	27"	19"	_	_	25,500-38,000	29,500-37,000	_	_	72,200
SPECIA	LTY SEE	-THRU									
NBST27	32"	21"	-	21.5"	_	_	26,000-39,000	30,000-39,000	_	_	74,000









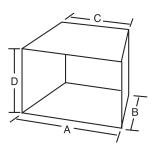












### **Optional Accessories**





See our Ambient Technologies® catalog for

a complete line of remotes and thermostats.





Flat black adjustable hood (28" - 48")







Ember remote receiver cover

Metal insulated remote receiver cover



Cinders







Decorative fiber ember kit

Log switch with 12" wire

Decorative andirons + Decorative grate (For CTCL24)



A brand of Monessen Hearth Systems Co. 149 Cleveland Drive, Paris, Kentucky 40361 monessenhearth.com





For more information about MHSC and Monessen efficient and environmentally friendly products, please visit monessenhearth.com